#### NYU Langone Support Guide and FAQs - PB ShipPro

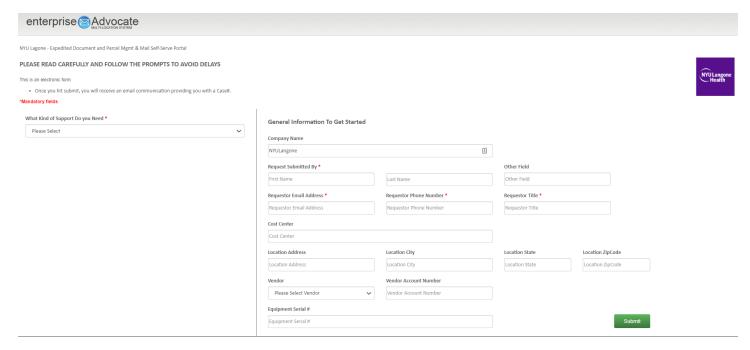
### Link to the Application -

With this link, enter your username and password

If you do not remember your user ID or password, click on the Postal Advocate Support Landing Page below to submit a case.

## Internal NYU Langone Support - Postal Advocate Support Link

Select the kind of support you need, enter the information on the right and then hit next. A case will be created, you will get an email confirming the case number, and Postal Advocate will reach back within 24 hours to help resolve the issue.



Pitney Bowes Online Tutorials - They have a very helpful series of screen shots and web tutorials.

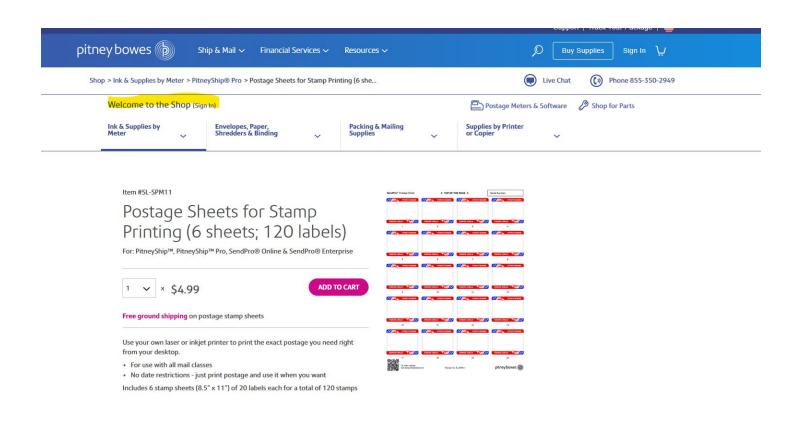
Ordering Supplies – You will need your account # (BPN).

Below is the link to order your supplies:

https://www.pitneybowes.us/shop/postage-meter-ink-supplies/shop-by-meter--software/pitneyship-pro/enus/storeus

<u>Stamp Sheets</u> – #SL-SPM11 and cost \$4.99 for 120 Stamps (6 sheets). We recommend ordering enough to last you at least 1-2 months to save on shipping costs.

Certified Preprinted labels - Item #USPS890-PB - No Cost!



Item #USPS890-PB

# USPS IMpb Compliant E-Certified Barcode Labels (50 labels/pack)

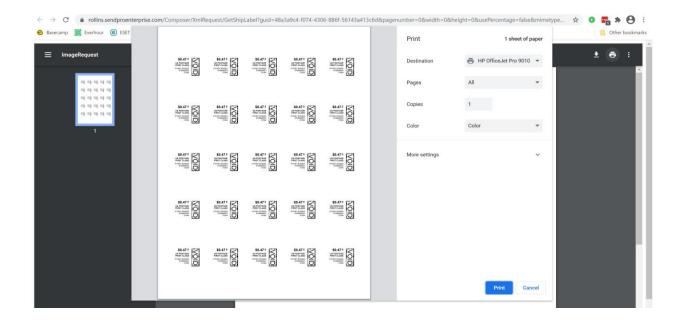
For: SendPro  $\!\!\!^{\circ}$  customers who signed up for Confirmation Services after Jan 1, 2016

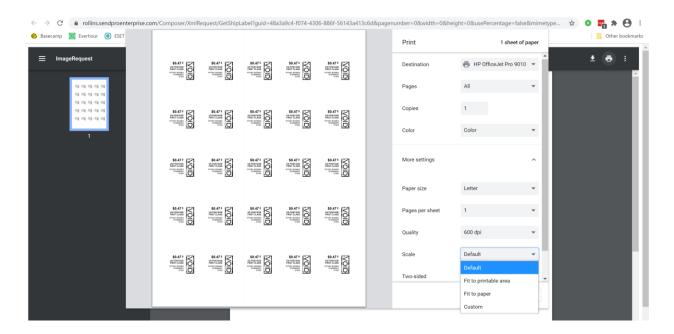




## Stamp Sheet Printer Alignment (Using Google Chrome – Recommended Browser)

When you are doing your test print, in the printer dialog box, click the **MORE SETTINGS** down arrow. In the **SCALE** section in image 2, select "**Default**". Put the test print page in and make sure the print lines up. Then hit **PRINT**.





### If you are having a difficult time controlling what print tray your printer feeds from, do the following:

Right click on START and then go to SETTINGS>PRINTERS AND SCANNERS> Select your printer> MANAGE>PRINTER PROPERTIES>DEVICE SETTINGS>OUTPUT SETTINGS> Choose the tray you put paper in.

**Shipping a Package** – If the "**RATE**" button is greyed out when you are shipping a package, please make sure all the red flagged required fields are completed. If not, it will not allow you to rate a package.